

Electrochemical O3 Sensor

(Model: ME2-O3)

Manual

Version: 1.1

Valid Date: 2017-05-22

Statement

This manual copyright belongs to Zhengzhou Winsen Electronics Technology Co., LTD. Without the written permission, any part of this manual shall not be copied, translated, stored in database or retrieval system, also can't spread through electronic, copying, record ways.

Thanks for purchasing our product. In order to let customers use it better and reduce the faults caused by misuse, please read the manual carefully and operate it correctly in accordance with the instructions. If users disobey the terms or remove, disassemble, change the components inside of the sensor, we shall not be responsible for the loss.

The specific such as color, appearance, sizes &etc, please in kind prevail.

We are devoting ourselves to products development and technical innovation, so we reserve the right to improve the products without notice. Please confirm it is the valid version before using this manual. At the same time, users' comments on optimized using way are welcome.

Please keep the manual properly, in order to get help if you have questions during the usage in the future.

Zhengzhou Winsen Electronics Technology CO., LTD



ME2- O3 O3 gas sensor

ME2-O3 electrochemical gas sensor is fuel cell type, which utilizes the electrochemical oxidation process of O3 gas on the working electrode. The current produced in electrochemical reaction of the target gas are in direct proportion with its concentration while following Faraday law, then concentration of the gas could be get by measuring value of current.

Features

- * Low consumption
- * High precision
- * High sensitivity
- * Wide linear range
- * Good anti-interference ability
- * Excellent repeatability and stability

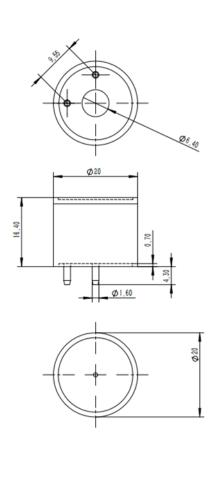


Application

Widely used in the detection of ozone gas concentration for industrial and environmental protection fields

Technical Parameter

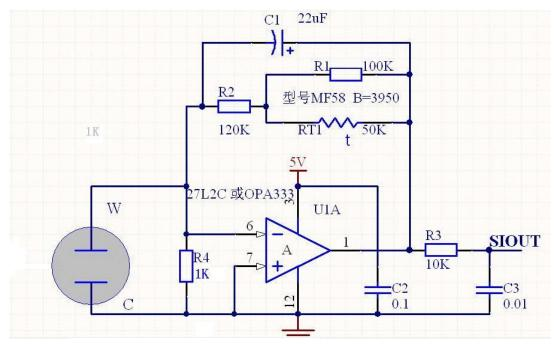
	I	
Detection gas	03	
Measurement Range	0~10/0~100ppm	
Max detecting concentration	200ppm	
Sensitivity	≥30nA/ppm	
Resolution ratio	≤0.02ppm	
Response time (T90)	≤120S	
Load resistance	200 Ω (recommended)	
Repeatability	<5% output value	
Stability (/month)	<2%	
Output Linearity	linear	
Zero drift(-20°C~40°C)	≤0.2ppm	
Storage temperature	-20°C∼50°C	
Storage Humidity	15%~90%RH	
	(no condensation)	
Pressure range	Standard atmosphere	
	pressure ±10%	
Anticipated using life	2 years(In air)	



Tel: 86-371-67169097 Fax: 86-371-60932988 Email: sales@winsensor.com

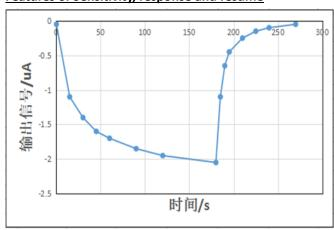


Testing Circuit

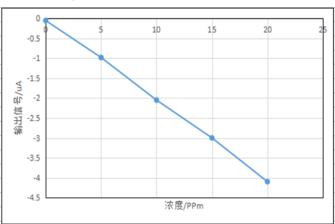


Characterization

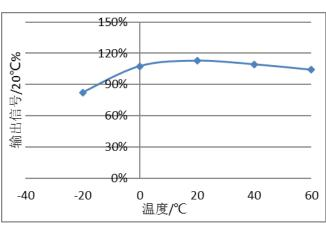
Features of Sensitivity, response and resume



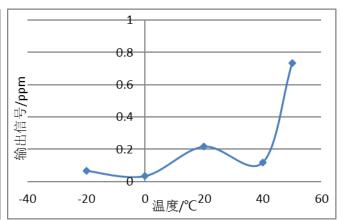
Linearity features



Output upon variable temperature



Zero point output upon Variable Temperature



Tel: 86-371-67169097 Fax: 86-371-60932988 Email: sales@winsensor.com



Cross interference gas:

ME2-O3 sensor also responds to other gases besides target gas. Below are the response characteristics of interferential gases

Gas	Concentration	ME2-O ₃
CL2	3ppm	1ppm
H2S	15ppm	<-1ppm
CO	300ppm	0ppm
SO2	5ppm	0ppm
HCN	10ppm	0ppm
HCL	5ppm	0ppm
NO	35ppm	0ppm
NO2	5ppm	2ppm
H2	500ppm	0ppm
C2H4	100ppm	Оррт

8. Application Notes:

- Tin soldering is prohibited;
- Do not break and bend the PCB terminals;
- To preheat for no less than 48hs before using;
- Do not take apart the sensor, otherwise electrolyte leakage can cause sensor damage;
- Sensor shall avoid organic solvent, coatings, medicine, oil and high concentration gases;
- All electrochemical sensors shall not be encapsulated completely by resin materials, and shall not immerse in pure oxygen environment, otherwise, it will damage the function of sensor;
- All ME sensors shall not be applied in corrosive gas environment, or the sensor will be damaged;
- Please test the zero point of gas sensors in clean atmosphere;
- Sensors shall be avoided to face the gas, which flow directly from front side;
- Blowhole of the sensor should not be blocked and polluted, which will cause the sensitivity decrease;
- Do not open and damage the above waterproof breathable membrane of the sensor;
- Excessive impact or vibration should be avoided;
- Do not use the sensor when the shell is damaged;
- It takes some time for the sensor to return to normal state after applied in high concentration gas;

Tel: 86-371-67169097 Fax: 86-371-60932988 Email: <u>sales@winsensor.com</u>



- Working electrode and reference electrode of the sensor shall be in short circuit when stored;
- Please do not encapsulate the sensor using melt adhesive and sealant, whose curing temperature is higher than 80°C;
- Please do not expose and use the sensor in high concentration alkaline gas for a long time.

Note: To keep continual product development, we reserve right to change design features without prior notice!

Zhengzhou Winsen Electronics Technology Co., Ltd

Add.: NO.299 Jin Suo Road, National Hi-Tech Zone,

Zhengzhou, 450001 China Tel.: 0086-371-67169097 Fax:0371-60932988

Site: www.winsen-sensor.com E-mail:sales@winsensor.com

Tel: 86-371-67169097 Fax: 86-371-60932988 Email: sales@winsensor.com